

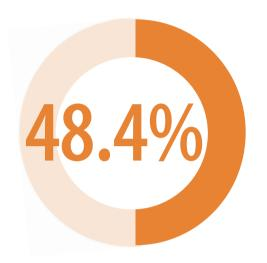
# HOUSING AFFORDABILITY MATTERS

## **Exploring Unaffordable Rents on State Health Compare**

Housing affordability is a social determinant of health. A lack of affordable housing contributes to housing instability and homelessness, both of which are strong predictors of higher health care costs and poor health outcomes, among others. 1-2 Many states—especially those with high housing costs and large numbers of low-income residents—face housing affordability challenges. Unaffordable Rents, a measure on State Health Compare, provides ten years (2012-2019, 2021-2022) of data on the percentage of rental households that spend more than 30 percent of their monthly income on rent, both at the national and state level, including breakdowns for disability status, household income, Medicaid enrollment, white/nonwhite, and metropolitan status.

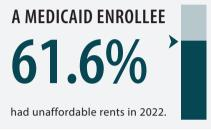
of households in Texas rented in 2022.

#### **BREAKDOWN OF UNAFFORDABLE RENTS IN TEXAS**



of rental households in Texas had unaffordable rents in 2022.

#### AMONG RENTAL HOUSEHOLDS WITH:





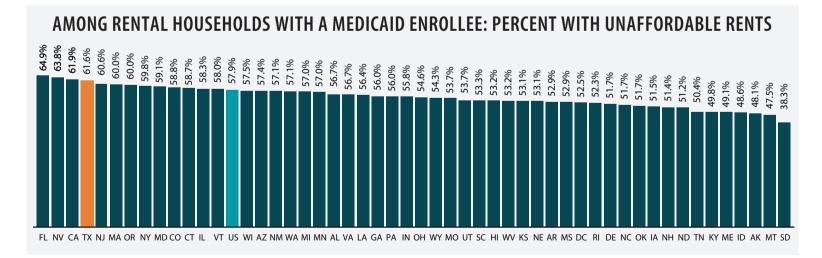
A PERSON OF COLOR had unaffordable rents in 2022.





### **USING MEDICAID TO ADDRESS HOUSING INSTABILITY AT THE STATE LEVEL**

States have the flexibility to use Medicaid funds to help provide housing support services for individuals with disabilities, older adults needing long-term services and supports, and individuals experiencing chronic homelessness. Medicaid can be used to provide services to support individuals' housing transitions, to help individuals sustain their tenancy, and to develop strategic housing collaboratives. These services can be reimbursed through Medicaid demonstration waivers and Medicaid state plans. As of January 2024, Texas has not expanded their Medicaid program through the Affordable Care Act (ACA), and has no approved or pending waivers related to housing through their Medicaid program.<sup>3</sup>



#### THE MEASURES THAT MATTER SERIES

This infographic is a part of a series highlighting measures available from State Health Compare, a resource states can use to better understand trends in health and health care in their state and compare those to other states and the nation. The previous infographic in the series, Education Matters, highlighted the role education plays in inequities in health care affordability and access.

Notes: Notes: Unaffordable rent is defined as spending more than 30 percent of monthly household income on rent. Medicaid households are defined as households with one or more Medicaid enrollee. Differences described in this analysis are statistically significant at the 95 percent confidence level unless otherwise noted.

Sources: SHADAC analysis of the 2022 American Community Survey (ACS) Public Use Microdata Sample (PUMS) files, State Health Compare, SHADAC, University of Minnesota, statehealthcompare.shadac.org.

1 Paradise J. Ross DC. Linking Medicaid and Supporting Housing: Opportunities and On the Ground Examples, Jan 2017: Kaiser Family Foundation.

https://www.kff.org/report-section/linking-medicaid-and-supportive-housing-issue-brief/
2 Cassidy A. Health Policy Brief. Medicaid and Permanent Supportive Housing. October 2016: Health Affairs and Robert Wood Johnson Foundation. https://www.rwjf.org/content/dam/farm/reports/issue\_briefs/2016/rwjf432103
3 Kaiser Family Foundation. (2024, January 12). Medicaid Waiver Tracker: Approved and Pending Section 1115 Waivers by State. Kaiser Family Foundation. https://www.kff.org/medicaid/issue-brief/medicaid-waiver-tracker-approved-and-pending-section-1115-waivers-by-state/#Table5